ABOUT APPLETON

- Founded in 1986 and located in Boston, MA
- 100% employee owned and operated
- Collaborative, team-oriented culture marked by personnel continuity
- Consistent investment philosophy and process emphasizes quality, liquidity and tax efficiency
- · Commitment to separate account management
- · Entrusted with over \$10.1 billion of investor assets as of 3.31.2019

STRATEGY OVERVIEW AND OBJECTIVE

- · High quality municipal-based strategy that also incorporates US Treasuries, US government agency securities, corporates, and taxable municipal exposure in a manner tailored to client profile and objectives
- Maturity range of 2 12 years
- Seeks to preserve and grow capital, produce high after-tax income and competitive returns, and enhance portfolio diversification
- Strategic asset allocation will typically average 60% muni and 40% taxable +/- 15%, with investment in each asset class based on client profile and opportunities at the time of portfolio build out
- Accounts typically hold 25 30 positions, with average annual turnover of 15 25%
- Research intensive process can be tailored to address clients' state preference, tax needs, and risk profile

INVESTMENT PHILOSOPHY & PROCESS

Appleton's tax-exempt and taxable portfolio managers and analysts work closely together to assess relative asset class and security value and build carefully crafted, diversified portfolios.

Client Profile and **Investment Guidelines**

- State of Residency
- Tax Rate
- **Crossover Analysis**
- Strategy Allocation Targets

Security Specific & Market Analysis

- Credit Quality
- Valuation
- Liquidity
- **Yield Curve Positioning**
- Customized portfolios strive to capture after tax yield advantages
- Seeks to Reduce Risk and Enhance Portfolio Efficiency **Through Diversification**

INVESTMENT GUIDELINES

Maturity Range	2 – 12 Years
Duration Range	4.0 – 5.5 Years
Credit Quality	Investment Grade
Tax Policy	Transactions executed with consideration of client's tax needs. Municipal holdings consider the client's state of residence
Issuer Diversification	No single obligor to exceed 5% of portfolio par at time of purchase, with the exception of US Treasury and GSE Debt
Benchmark*	50/50 Blend of Barclays Municipal Managed Money 1 – 10Yr. & Barclays Capital U.S. Intermediate Government/Credit Bond Index, rebalanced monthly

ACCOUNT REVIEW:

- Integrated portfolio systems help ensure adherence to client and strategy guidelines
- Proprietary technology links trading, settlement, reconciliation and compliance processes
- Sustained engagement with financial advisors and investors

PORTFOLIO OPTIMIZATION:

- · Discipline and flexibility in changing markets
- Rebalance based on evolving client objectives, security specific outlooks, investment markets and global economies
- Sell discipline triggered by credit and relative value changes, yield curve shifts and sector rotation opportunities

*Effective January 1, 2019, we have retroactively changed the strategy's index from 50/50 Blend of Barclays Municipal Managed Money 1 – 10Yr. & Merrill Lynch US Corp & Gov't TR 1 – 10Yr. A-AAA index to a 50/50 blend of the Bloomberg Barclays Managed Money Short/Intermediate and the Barclays Capital U.S. Intermediate Government/Credit Bond Index. This change was made due to market data considerations and to move to a more widely-recognized and commonly utilized index.



Not FDIC Insured Not Bank Guaranteed May Lose Value

HL Jeffrey Johnson 617-338-0700

www.appletonpartners.com

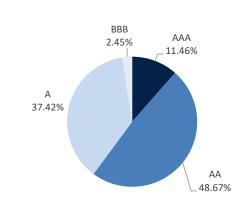




COMPOSITE CHARACTERISTICS*

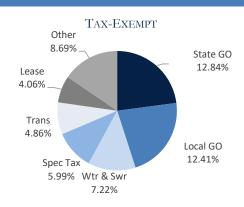
API **BENCHMARK** 5.25 Years Maturity 5.00 Years Duration 4.10 Years 4.21 Years Coupon 4.63% 3.75% \$111.78 \$107.58 Price Yield to Worst 2.16% 2.16% Yield to Maturity 2.35% N/A **Current Yield** 4.13% 3.44%

CREDIT PROFILE**



Source: Appleton Partners, Inc.

TOP SECTOR PROFILE



TAXABLE
Other
8.67%
Energy
2.74%

Utility
2.84%

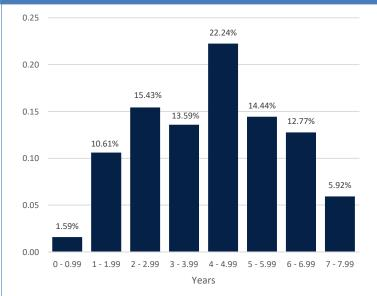
Retail
4.77%

Healthcare
4.77%

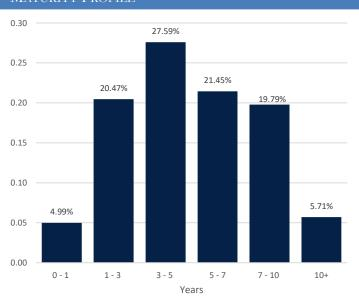
Financial Svcs
5.09%

Source: Appleton Partners, Inc.

DURATION PROFILE



MATURITY PROFILE



Source: Appleton Partners, Inc.

^{**}Credit Profile: AAA includes cash, pre-refunded bonds, and US Treasuries



^{*}Composite data and characteristics as of 03.31.19