# Appleton Partners Strategic Municipal Crossover

#### ABOUT APPLETON

- Founded in 1986 and located in Boston, MA
- 100% employee owned and operated
- Collaborative, team-oriented culture marked by personnel continuity
- Consistent investment philosophy and process emphasizes quality, liquidity and tax efficiency
- · Commitment to separate account management
- Assets Under Management of \$13.5 billion as of 9.30.2024

#### STRATEGY OVERVIEW AND OBJECTIVE

- High quality municipal-based strategy that also incorporates US Treasuries, US government agency securities, corporates, and taxable municipal exposure in a manner tailored to client profile and objectives
- Maturity range of 2 12 years
- Seeks to preserve and grow capital, produce high after-tax income and competitive returns, and enhance portfolio diversification
- Strategic asset allocation will typically average 60% muni and 40% taxable +/- 15%, with investment in each asset class based on client profile and opportunities at the time of portfolio build out
- Accounts typically hold 25 30 positions, with average annual turnover of 15 25%
- Research intensive process can be tailored to address clients' state preference, tax needs, and risk profile

### **INVESTMENT PHILOSOPHY & PROCESS**



• Seeks to Reduce Risk and Enhance Portfolio Efficiency Through Diversification

#### INVESTMENT GUIDELINES

Maturity Range	2 – 12 Years	<ul> <li>ACCOUNT REVIEW:         <ul> <li>Integrated portfolio systems help ensure adherence to client and strategy guidelines</li> <li>Proprietary technology links trading, settlement, reconciliation and compliance processes</li> <li>Sustained engagement with financial advisors and investors</li> </ul> </li> <li>PORTFOLIO OPTIMIZATION:         <ul> <li>Discipline and flexibility in changing markets</li> <li>Rebalance based on evolving client objectives, security specific outlooks, investment markets and global economies</li> <li>Sell discipline triggered by credit and relative value changes, yield curve shifts and sector rotation opportunities</li> </ul> </li> </ul>
Duration Range	4.0 – 5.5 Years	
Credit Quality	Investment Grade	
Tax Policy	Transactions executed with consideration of client's tax needs. Municipal holdings consider the client's state of residence	
Issuer Diversification	5% position target at time of purchase, with the exception of US Treasury and GSE Debt	
Benchmark	50/50 Blend of Bloomberg Managed Money Short/Intermediate 1-10 Year & Bloomberg Intermediate US Govt/Credit Index	



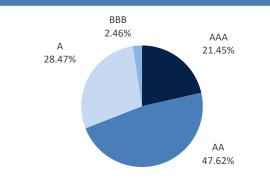
Not FDIC Insured Not Bank Guaranteed May Lose Value HL Jeffrey Johnson 617-338-0700 www.appletonpartners.com




## STRATEGIC MUNICIPAL CROSSOVER

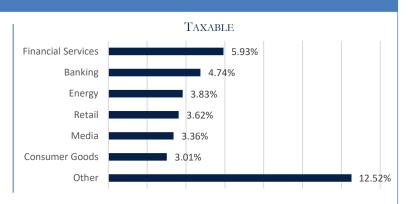


## CREDIT PROFILE<sup>2</sup>

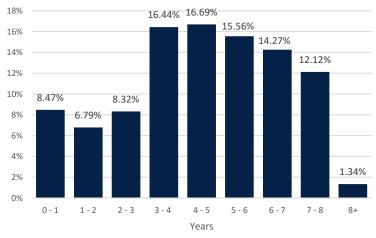


## TOP SECTOR PROFILE

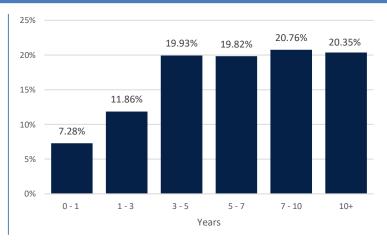




## DURATION PROFILE



### MATURITY PROFILE



#### Sources: Appleton Partners, Inc.

<sup>1</sup>Composite data and characteristics as of 9.30.24

<sup>2</sup>Credit Profile: AAA includes cash, pre-refunded bonds, and US Treasuries; Credit rating for each security is determined by taking the higher rating of S&P and Moody's.

The composites used to calculate strategy characteristics ("Characteristic Composites") are subsets of the account groups used to calculate strategy performance ("Performance Composites"). Characteristic Composites excludes any account in the Performance Composite where cash exceeds 10% of the portfolio. Therefore, Characteristic Composites can be a smaller subset of accounts than Performance Composites. Inclusion of the additional accounts in the Characteristic Composites would likely alter the characteristics displayed above by the excess cash. Please contact us if you would like to see characteristics of Appleton's Performance Composites.

Yield is a moment-in-time statistical metric for fixed income securities that helps investors determine the value of a security, portfolio or composite. YTW and YTM assume that the investor holds the bond to its call date or maturity. YTW and YTM are two of many factors that ultimately determine the rate of return of a bond or portfolio. Other factors include re-investment rate, whether the bond is held to maturity and whether the entity actually makes the coupon payments. Current Yield strictly measures a bond or portfolio's cash flows and has no bearing on performance. For calculation purposes, Appleton uses an assumed cash yield which is updated on the last day of each quarter to match that of the Schwab Municipal Money Fund.



One Post Office Square Boston, MA 02109 www.appletonpartners.com Source: Appleton Partners, Investortools: Perform, and/or Bloomberg Finance L.P. Evaluations and market averages subject to change based on market conditions. This piece is intended for informational purposes only, and not to suggest any specific performance or results, nor should it be considered investment, financial, tax or other professional advice. Investors should be aware that the referenced benchmark funds may have a different composition, volatility, risk, investment philosophy, holding times, and/or other investment-related factors that may affect the benchmark funds' ultimate performance results. Investment process, strategies, philosophies, allocations, performance composition, target characteristics and other parameters are current as of the date indicated and are subject to change without prior notice. Investments in securities are not insured, protected or guaranteed and may result in loss of income and/or principal.